

China Pacific Insurance (Group) Co., Ltd. 2009 Annual Results

April 20, 2010



中国太平洋保险(集团)股份有限公司 China Pacific Insurance (Group) Co.,Ltd.

Disclaimer

These materials are for information purposes only and do not constitute or form part of an offer or invitation to sell or issue or the solicitation of an offer or invitation to buy or subscribe for securities of China Pacific Insurance (Group) Co., Ltd. (the "Company") or any holding company or any of its subsidiaries in any jurisdiction. No part of these materials shall form the basis of or be relied upon in connection with any contract or commitment whatsoever.

The information contained in these materials has not been independently verified. No representation or warranty expressed or implied is made as to, and no reliance should be placed on, the fairness, accuracy, completeness or correctness of such information or opinions contained herein. The information and opinions contained in these materials are provided as of the date of the presentation, are subject to change without notice and will not be updated or otherwise revised to reflect any developments, which may occur after the date of the presentation. The Company nor any of its respective affiliates or any of its directors, officers, employees, advisers or representatives shall have any liability whatsoever (in negligence or otherwise) for any loss howsoever arising from any information contained or presented in these materials or otherwise arising in connection with these materials.

These materials contain statements that reflect the Company's current beliefs and expectations about the future as of the respective dates indicated herein. These forward-looking statements are based on a number of assumptions about the Company's operations and factors beyond the Company's control and are subject to significant risks and uncertainties, and, accordingly, actual results may differ materially from these forward-looking statements. You should not place undue reliance on any forward-looking information. The Company assumes no obligation to update or otherwise revise these forward-looking statements for new information, events or circumstances that occur subsequent to such dates.

Unless stated otherwise, the data in the report are financial data in consolidated statements prepared after taking into account changes in the accounting policies and incorporating retrospective adjustments.



Agenda

Results Highlights

Business Overview

Life insurance

P&C insurance

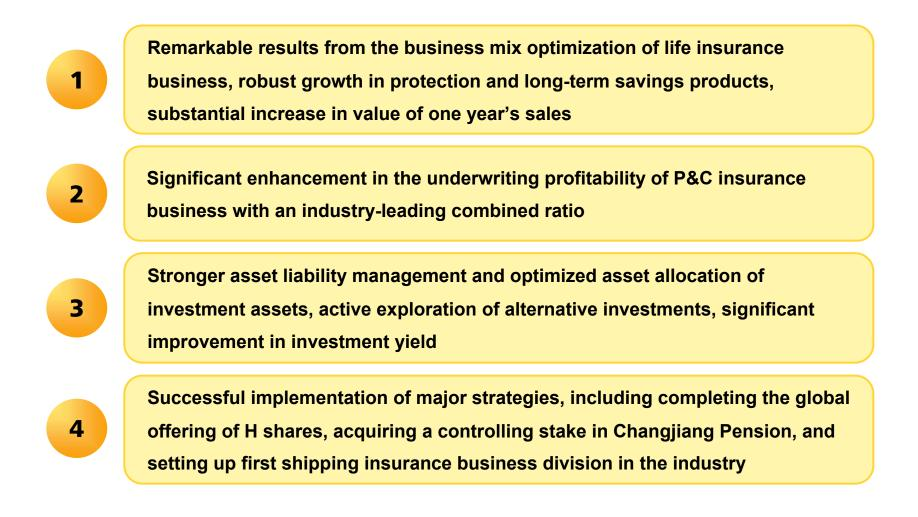
Investments

Financial Performance

Embedded Value



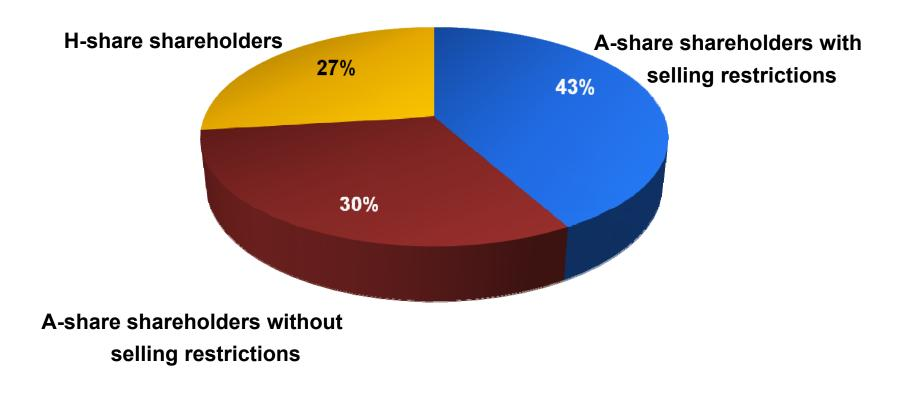
Focusing on insurance business to drive and achieve sustainable, value-enhancing growth





Successful issuance of H shares leading to a more diversified shareholding structure

CPIC's total shares outstanding: 8.6 billion



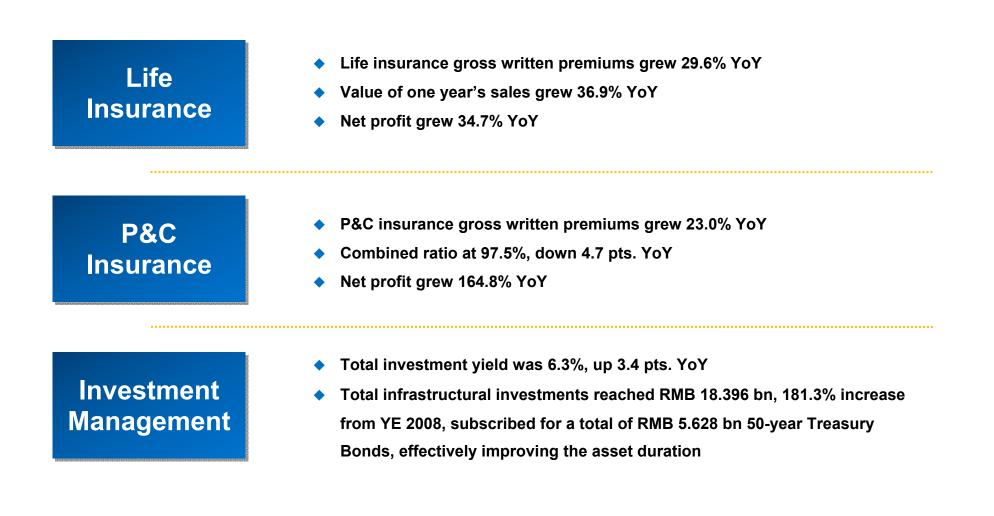


Outstanding business results

Unit: RMB mn	2009	2008	Change (%)
Gross written premiums	96,342	75,752	27.2
Total investment income	19,536	8,400	132.6
Net profit attributable to equity holders of the parent	7,356	2,569	186.3
Weighted average ROE	14.0%	4.7%	9.3 pts .
Investment assets	366,018	288,074	27.1
Embedded value	98,371	69,978	40.6

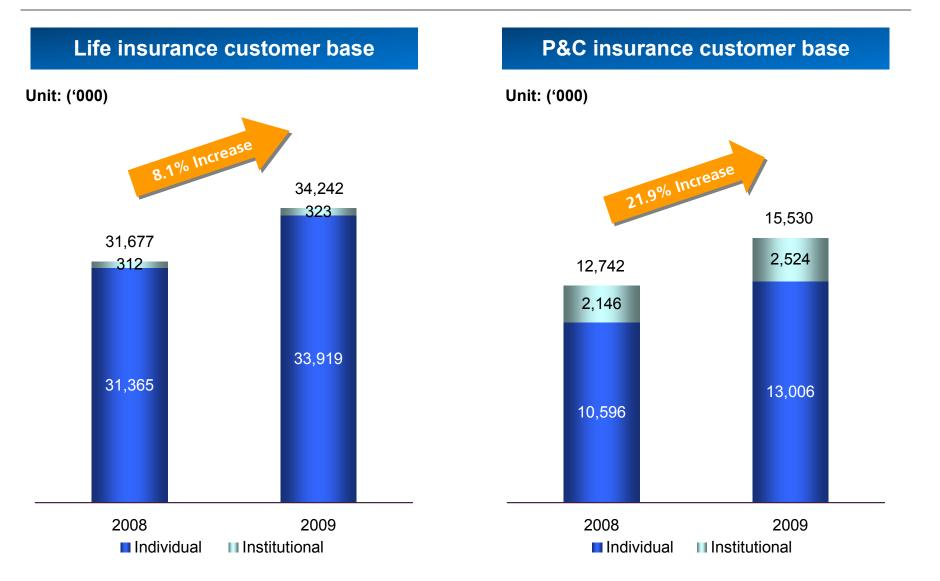


Rapid, healthy and well coordinated business growth





Customer base continues to expand, laying solid foundations for future development



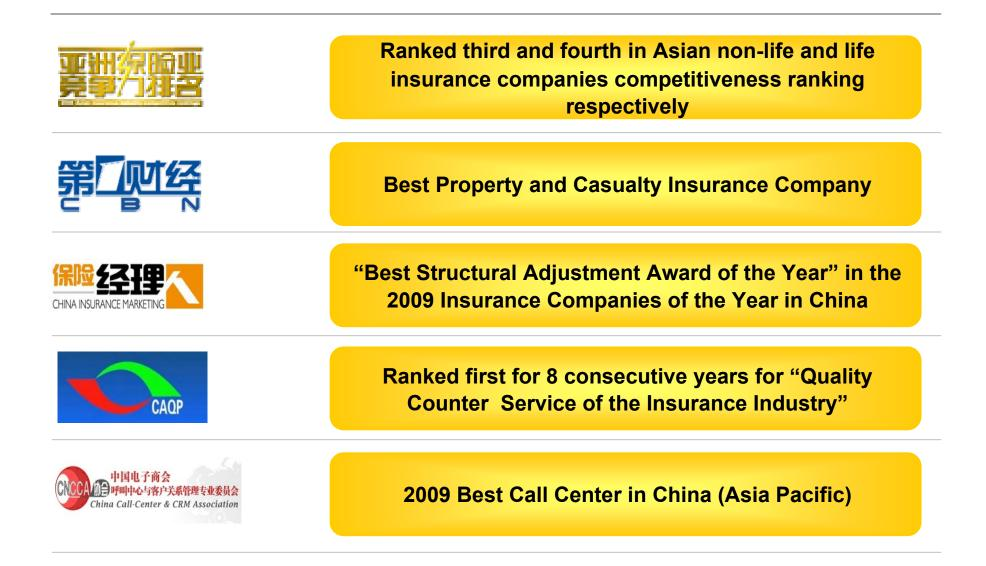


Rising brand recognition





Rising brand recognition (cont'd)





Agenda

Results Highlights

Business Overview

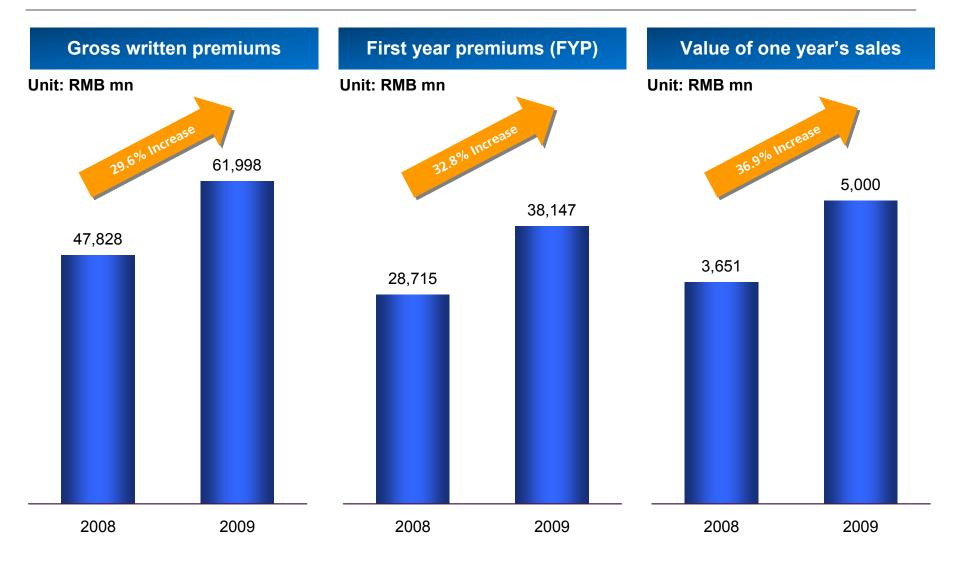
Life insurance
P&C insurance
Investments

Financial Performance

Embedded Value

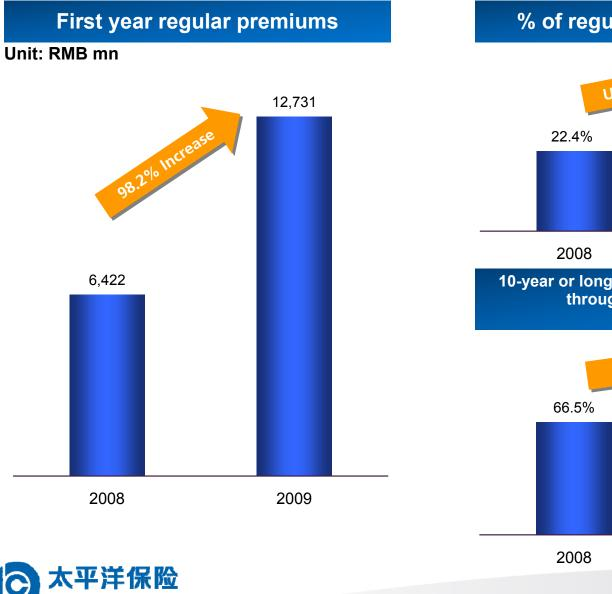


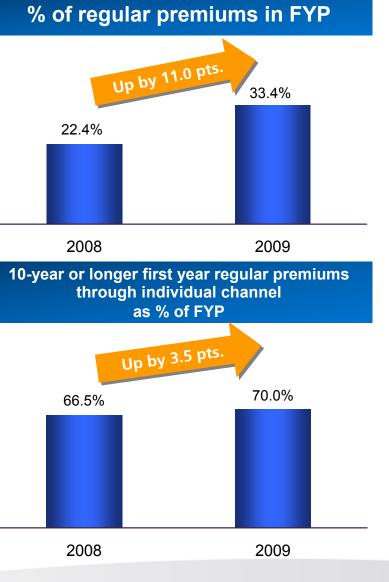
Realized high-quality growth, with value growth outpacing premium growth in life insurance business



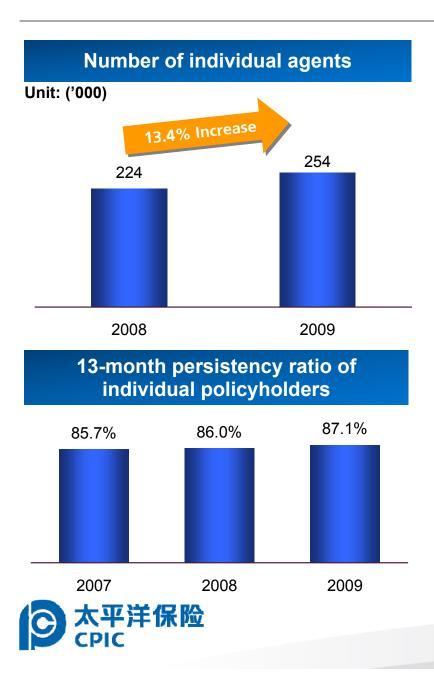


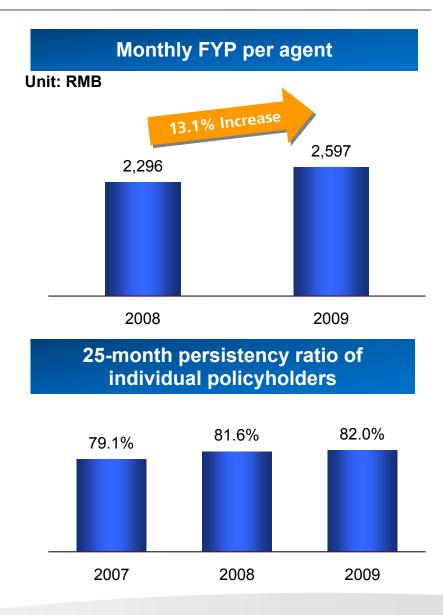
Robust growth in first year regular premium business and significant increase in the proportion of regular premiums





Steady improvement in sales capabilities





Agenda

Results Highlights

Business Overview

Life insurance

P&C insurance

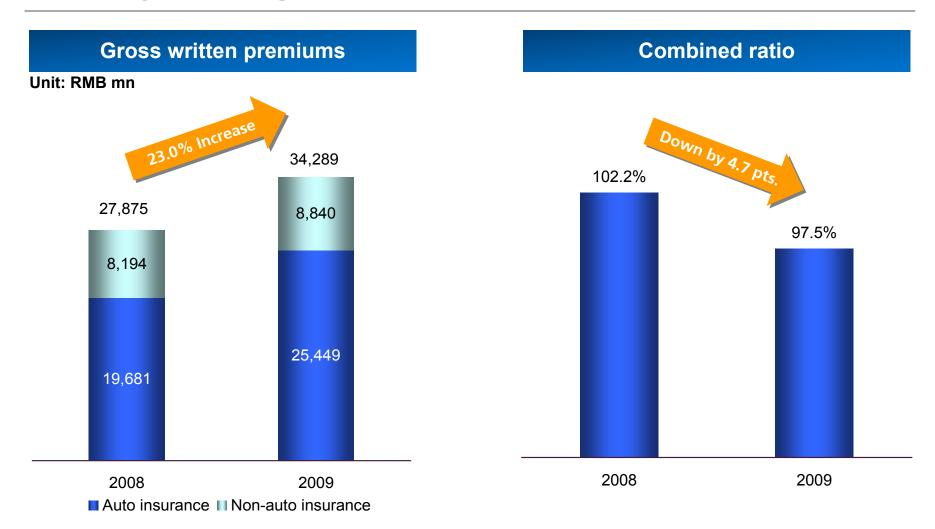
Investments

Financial Performance

Embedded Value

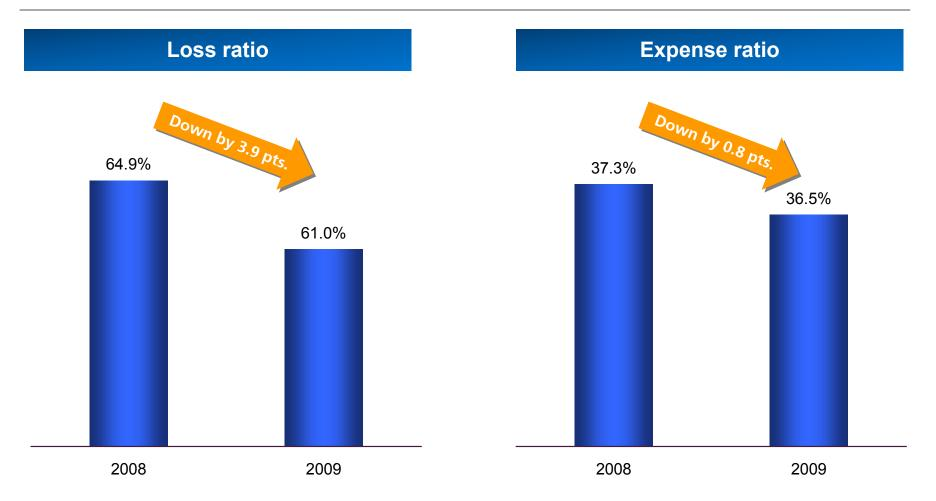


Strong growth in P&C insurance premiums with industry-leading combined ratio





Substantial increase in underwriting profitability with a decline in both loss ratio and expense ratio





Agenda

Results Highlights

Business Overview

Life insurance

P&C insurance

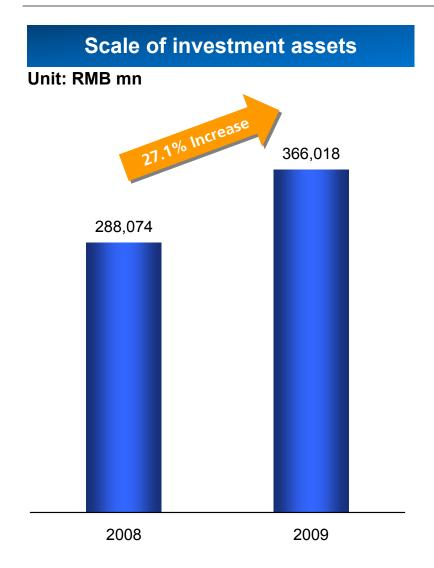
Investments

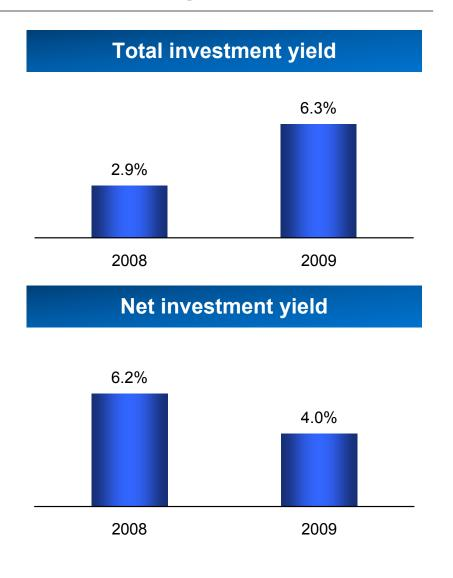
Financial Performance

Embedded Value



Continuous growth in investment assets and significant improvement in investment yield







Optimization of investment strategies and investment asset allocation

	2009	2008	Change
Fixed income ¹	74.4%	86.8%	12.4 pts.
Equity ²	12.3%	4.8%	7.5 pts.
Infrastructure	5.0%	2.3%	2.7 pts.
Cash and cash equivalents ³	8.3%	6.1%	2.2 pts .

Notes:

- 1 Including bond investments, term deposits, statutory deposits and policy loans, etc.
- 2 Including funds, securities, investments in affiliates and associates, etc.
- 3 Including H-share listing proceeds



Increased allocation in medium-term and long-term assets and optimization of duration matching

Medium-term	
and long-term	
asset allocation	

Infrastructure debt investment

- Subscribed 50-year Treasury Bonds of RMB5.628 billion, accounting for 28% of the total issue amount for the period, currently the fixed income asset with the longest duration in the domestic market
- Newly increased allocation in 30-year Treasury Bonds by RMB1.997 billion and over 20-year financial bonds by RMB7.065 billion
- Launched the "Pacific Shanghai World Expo Debt Investment Plan (Phase 2)" with total investment amount of RMB4 billion with a tenor of 10 years
- Launched the "Pacific Shanghai's Chongming Yuejiang Channel Project Debt Investment Plan" with total investment amount of RMB2 billion with a tenor of 10 years

Equity investment in financial institutions

 Invested RMB1.3 billion in the capital raising of Bank of Hangzhou, holding 100 million shares, or 5.98% of the bank's enlarged share capital



2010 business development strategies

Life insurance business to build up comprehensive distribution capabilities

- Improve sales organization and performance review mechanism
- Enhance the development of regular premium business through the bancassurance channel

Strengthen asset liability management capabilities and increase asset-liability coordination

- Improve strategies and tactics of asset and liability allocation
- Enhance the assets and liabilities match in terms of duration, return and liquidity

Focusing on insurance business to drive and achieve sustainable, value-enhancing growth

P&C insurance business to continuously increase underwriting profitability through effective control of combined ratio

- Expand successes from auto insurance management sophistication
- Implement proactive non-auto insurance development strategies
- Accelerate the development of large project business

Proactive development of the pension insurance business

- Integrate resources of Changjiang Pension
- Prepare actively for the trial of individual taxdeferred pension insurance products
- Proactively develop annuity business which would contribute to earnings and long-term value growth



Agenda

Results Highlights

Business Overview

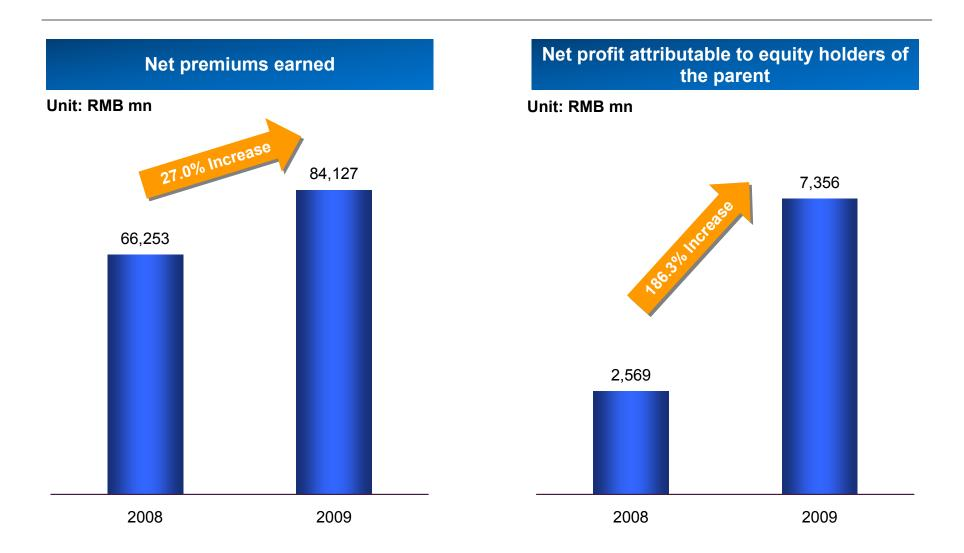
Life insurance P&C insurance Investments

Financial Performance

Embedded Value

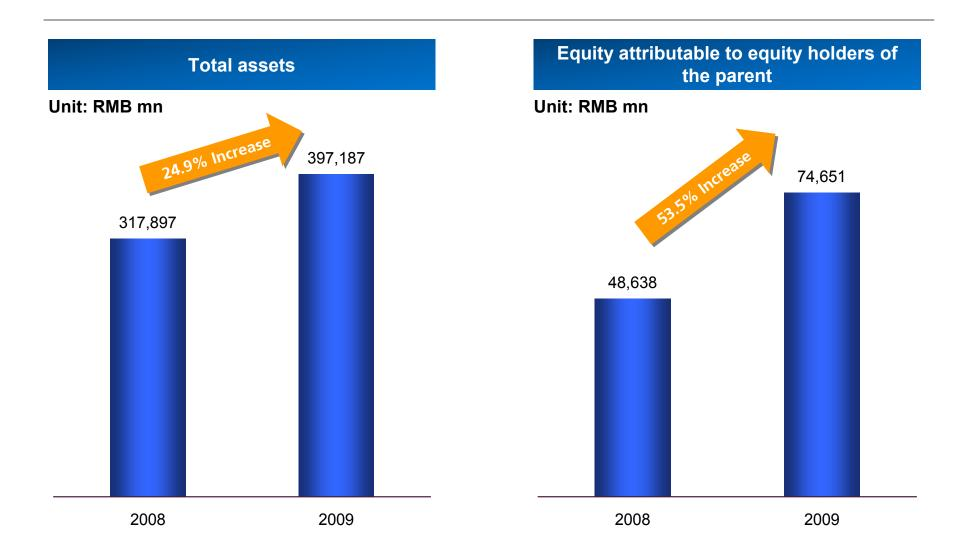


Rapid growth in net premiums earned and net profit



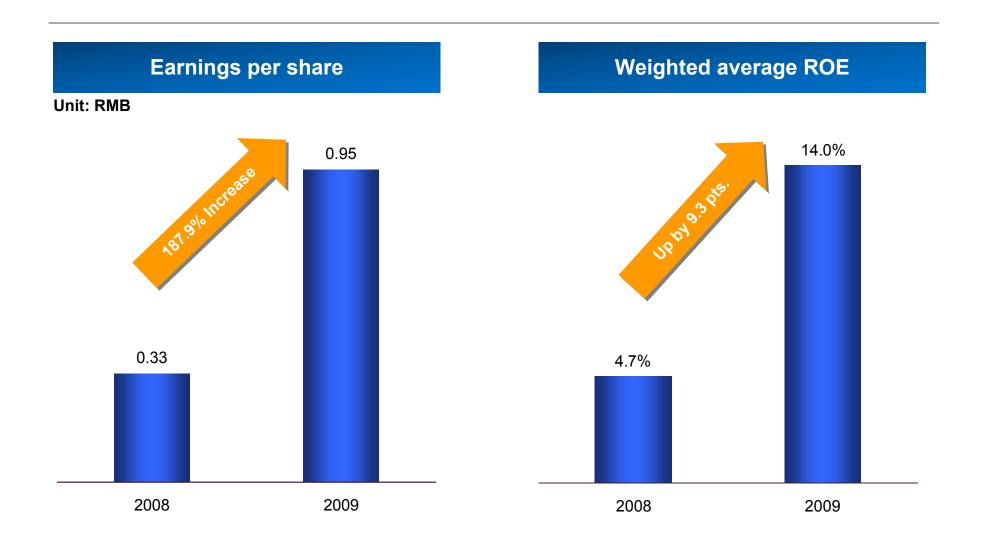


Steady increase in total asset and net asset





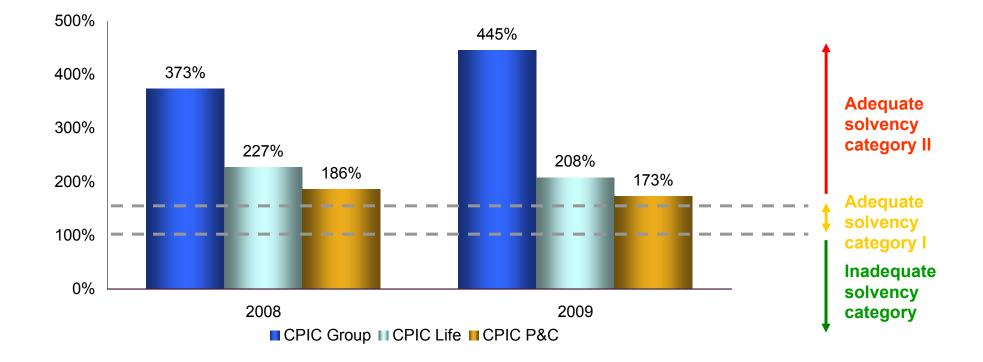
Improved profitability





Adequate solvency margin

Solvency margin



Note: The above classification of regulatory solvency standards is in accordance with the "Regulations Governing the Management of Insurance Companies' Solvency" promulgated by China Insurance Regulatory Commission (CIRC)



Comparison of key financial metrics before and after changes in accounting policies (H-share)

Unit: RMB mn	FY2009		FY2008	
	Gross written premiums	Net profit attributable to equity holders of the parent	Gross written premiums	Net profit attributable to equity holders of the parent
Before changes in accounting policies	66,907	7,244	53,845	3,086
Impact of changes in accounting policies	29,435	112	21,907	(517)
After changes in accounting policies	96,342	7,356	75,752	2,569
〇 大平洋保险 CPIC				28

Comparison of key financial metrics before and after changes in accounting policies (A-share)

Unit: RMB mn	FY2009		FY2008	
	Gross written premiums	Net profit attributable to equity holders of the parent	Gross written premiums	Net profit attributable to equity holders of the parent
Before changes in accounting policies	101,920	5,434	94,016	1,339
Impact of changes in accounting policies	(5,578)	1,922	(18,264)	1,230
After changes in accounting policies	96,342	7,356	75,752	2,569
S C PIC 大平洋保险 C PIC				29

Agenda

Results Highlights

Business Overview

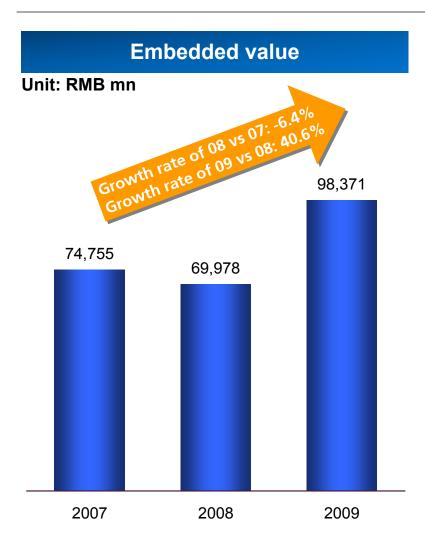
Life insurance P&C insurance Investments

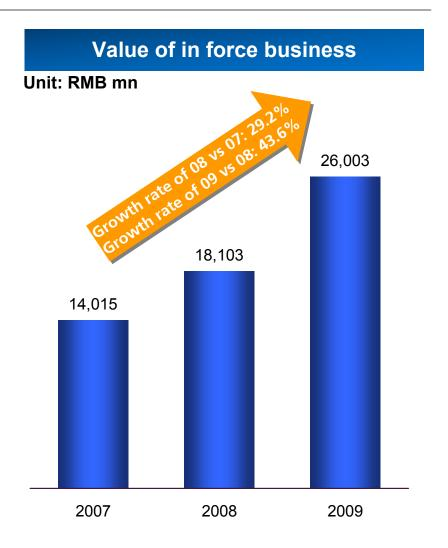
Financial Performance

Embedded Value



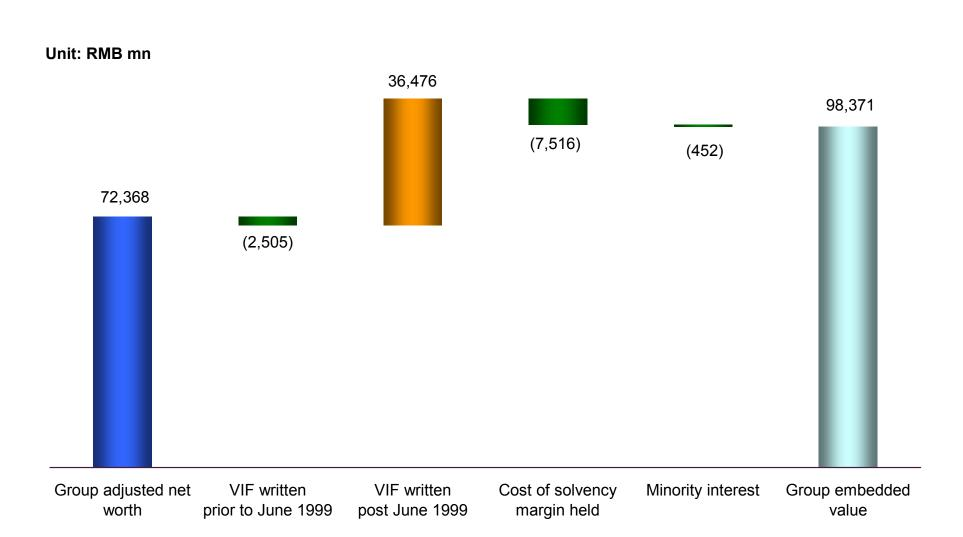
Accelerated growth in embedded value





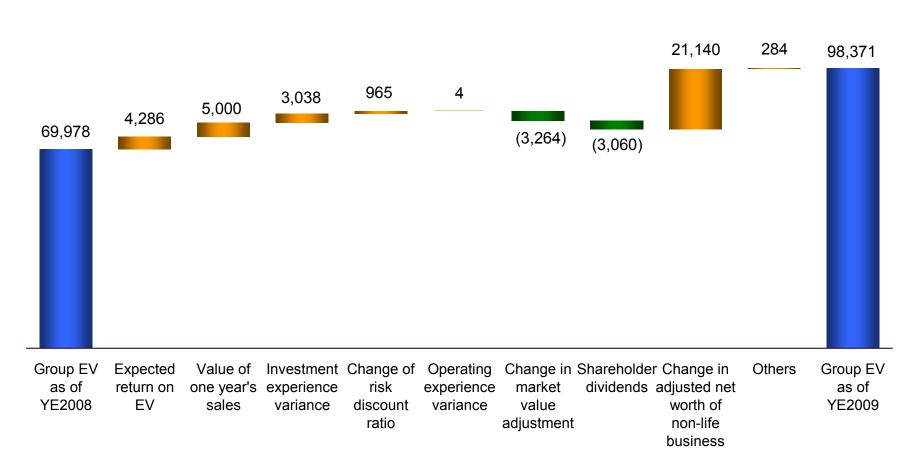


Composition analysis of embedded value





Analysis of changes in embedded value







Thank you!



中国太平洋保险(集团)股份有限公司 China Pacific Insurance (Group) Co.,Ltd.