

China Pacific Insurance (Group) Co., Ltd

2011 Interim Results

29 August 2011



中国太平洋保险(集团)股份有限公司 China Pacific Insurance (Group) Co.,Ltd.

Disclaimer

These materials are for information purposes only and do not constitute or form part of an offer or invitation to sell or issue or the solicitation of an offer or invitation to buy or subscribe for securities of China Pacific Insurance (Group) Co., Ltd. (the "Company") or any holding company or any of its subsidiaries in any jurisdiction. No part of these materials shall form the basis of or be relied upon in connection with any contract or commitment whatsoever.

The information contained in these materials has not been independently verified. No representation or warranty expressed or implied is made as to, and no reliance should be placed on, the fairness, accuracy, completeness or correctness of such information or opinions contained herein. The information and opinions contained in these materials are provided as of the date of the presentation, are subject to change without notice and will not be updated or otherwise revised to reflect any developments, which may occur after the date of the presentation. The Company nor any of its respective affiliates or any of its directors, officers, employees, advisers or representatives shall have any liability whatsoever (in negligence or otherwise) for any loss howsoever arising from any information contained or presented in these materials or otherwise arising in connection with these materials.

These materials contain statements that reflect the Company's current beliefs and expectations about the future as of the respective dates indicated herein. These forward-looking statements are based on a number of assumptions about the Company's operations and factors beyond the Company's control and are subject to significant risks and uncertainties, and, accordingly, actual results may differ materially from these forward-looking statements. You should not place undue reliance on any forward-looking information. The Company assumes no obligation to update or otherwise revise these forward-looking statements for new information, events or circumstances that occur subsequent to such dates.



Results highlights

Business overview

Life insurance P&C insurance Pension insurance Investment



Business overview

In the first half of 2011, CPIC preserved its focus on developing main insurance businesses and implemented development strategies to achieve sustainable value-enhancing growth. With its efforts in coping with market changes, CPIC continuously optimized operating strategies and maintained steady upward momentum in business scale, profitability and value generation.

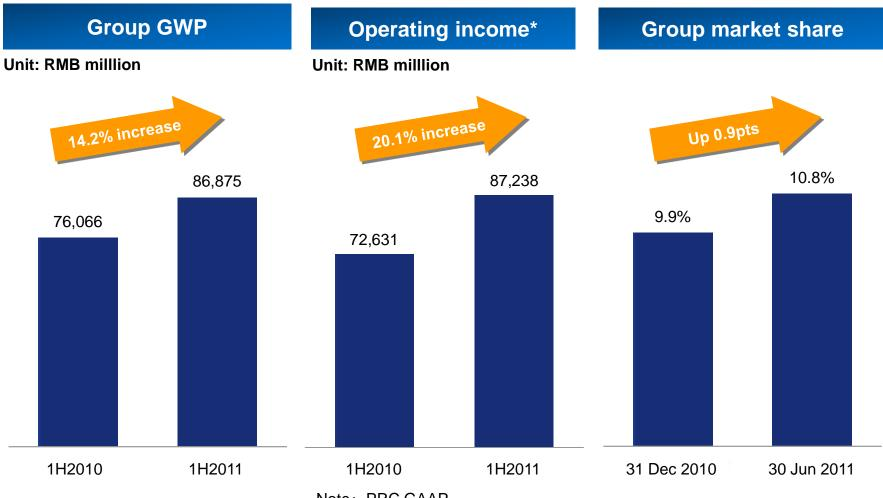
CPIC Life actively implemented development strategies of focusing on sales channels and regular premium business and achieved rapid development in new policies from sales channel and regular premium business, continuous improvement in business quality and steady growth in Value of New Business.

CPIC Property further enhanced refinement management, gaining rapid growth in business scale as well as a significant rise in underwriting profit.

CPIC Asset Management prudently responded to capital market fluctuations, increased allocations to fixed income assets with high returns and maintained consistently stable investment income.



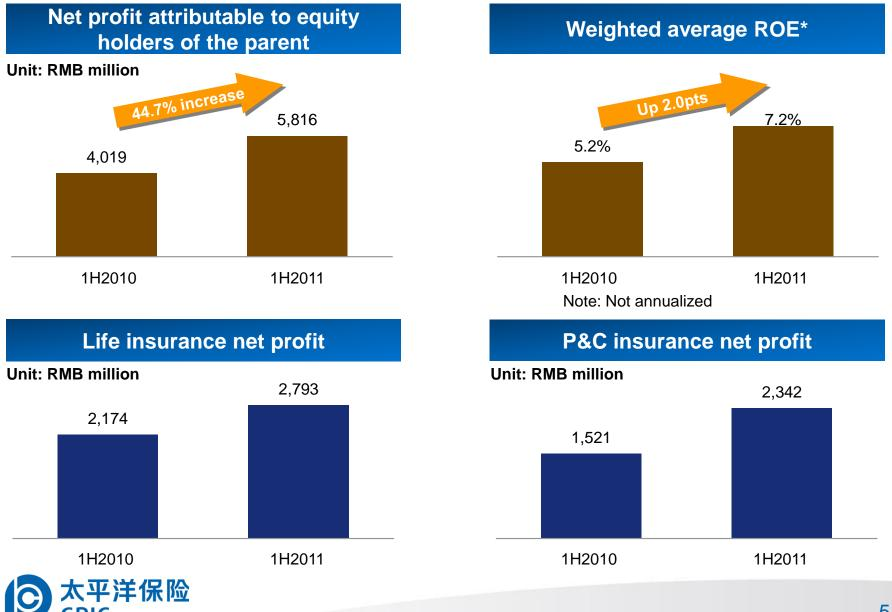
Sustained growth in business scale with continued rise in market share



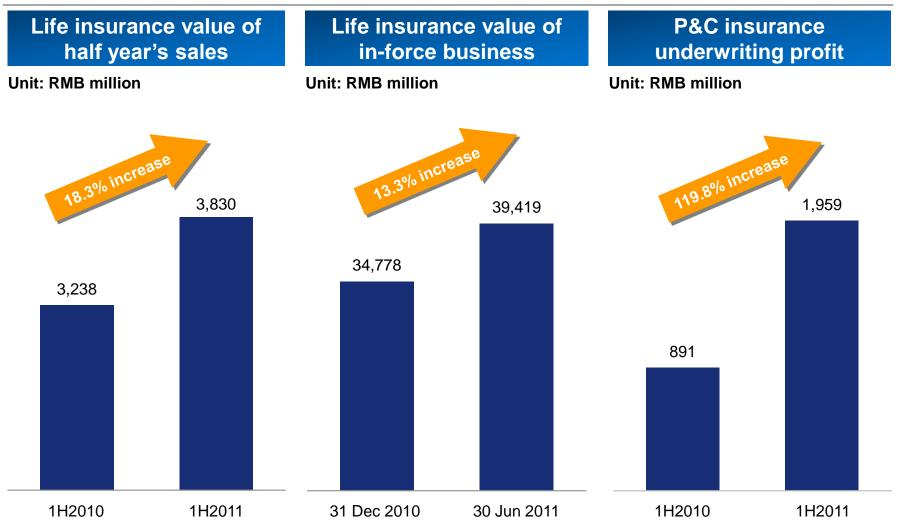
Note: PRC GAAP



Rapid increase in net profit while return on equity maintained steady pace of advance



Steady growth in life insurance value and significant increase in P&C insurance underwriting profit





Key operating results

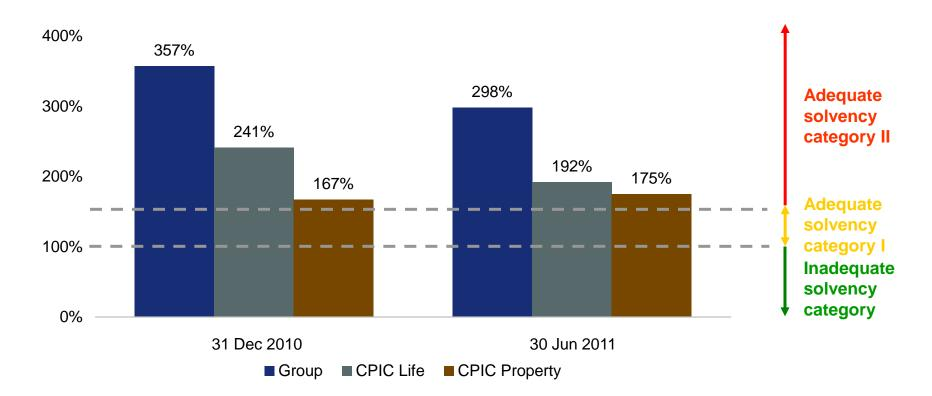
Unit: RMB million	1H2011/ 30 Jun 2011	1H2010/ 31 Dec 2010	Change (%)
Gross written premiums Life insurance P&C insurance	86,875 54,574 32,267	76,066 48,959 27,078	14.2 11.5 19.2
Market share Life insurance P&C insurance	10.8% 9.7% 13.2%	9.9% 8.8% 12.8%	0.9pt 0.9pt 0.4pt
Total investment income	10,828	9,259	16.9
Net profit attributable to equity holders of the parent	5,816	4,019	44.7
Total assets	537,223	475,711	12.9

Note: Market share is calculated according to statistics published by CIRC website, 2010 figures are prior to compliance by insurance industry with "Provisions on the Accounting Treatment Related to Insurance Contracts" issued by the Ministry of Finance



Sustained adequacy of solvency margin





Note: The above classification of regulatory solvency standards is in accordance with the "Regulations Governing the Management of Insurance Companies' Solvency" promulgated by China Insurance Regulatory Commission (CIRC)



Further enhanced brand influence





Outlook for 2H 2011

Looking forward, CPIC will focus on strategic transformation towards the customeroriented business model to establish differentiated competitive advantage. In life insurance, CPIC strives to maintain stable and healthy development of the sales channel business, expedite the transformation of the bancassurance channel, and actively promote the steady growth of Value of New Business. In P&C insurance, CPIC will increase the pace and magnitude of business expansion, accelerate development of telemarketing channel and crossselling business, increase key client retention rate and maintain industry-leading position in underwriting profitability. In asset management business, CPIC is committed to stable and progressive investment strategies, optimization of asset mix, continually increasing the proportion of fixed income assets with high returns, and expanding new investment channels to pursue sustainable investment returns.



Results highlights

Business overview

Life insurance

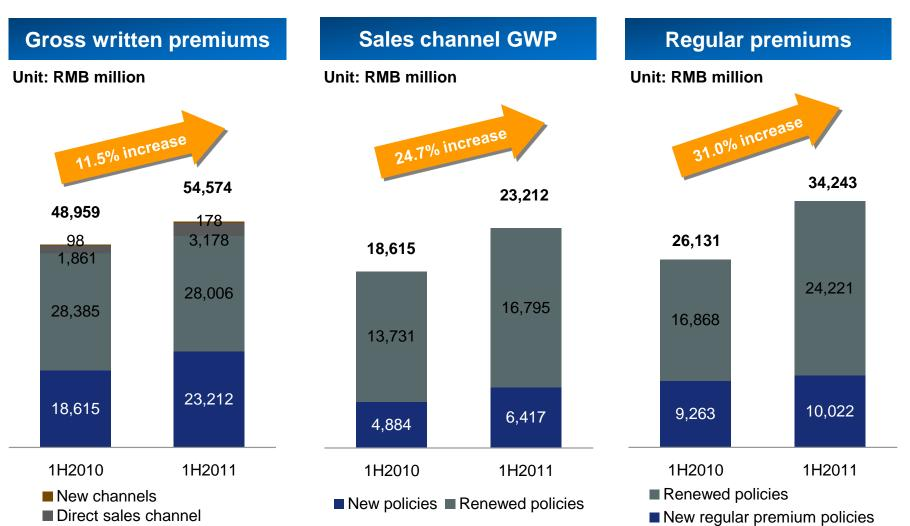
P&C insurance

Pension insurance

Investment



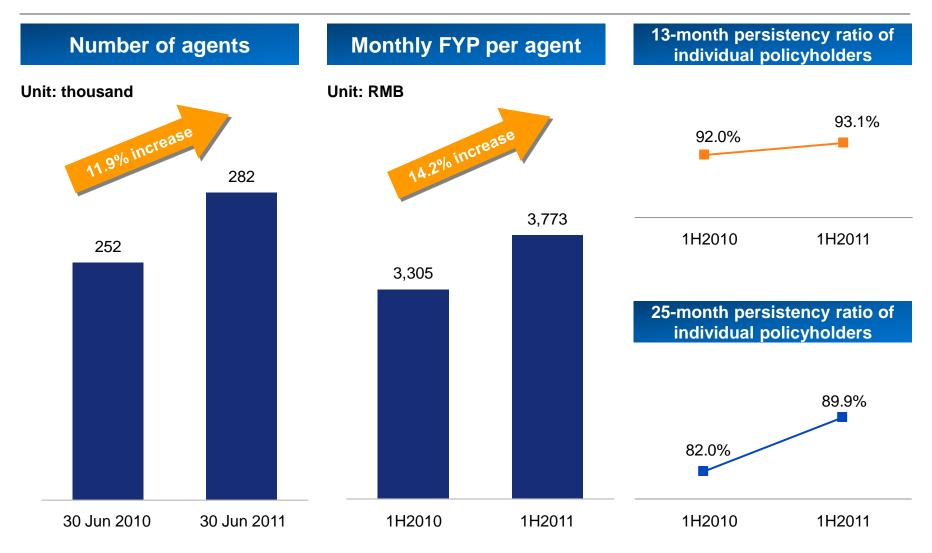
Life insurance business (1/2)



- Bancassurance channel
- Sales channel



Life insurance business (2/2)





Results highlights

Business overview

Life insurance

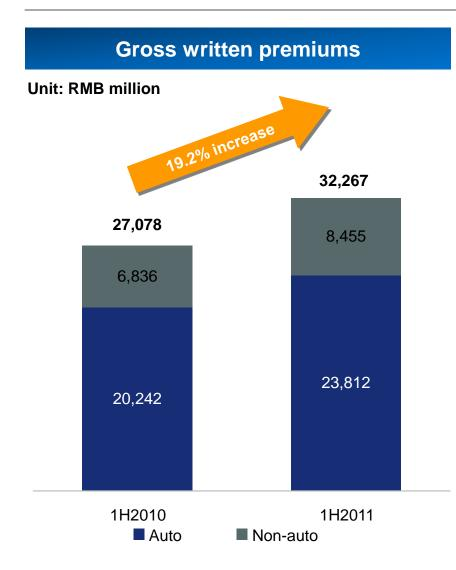
P&C insurance

Pension insurance

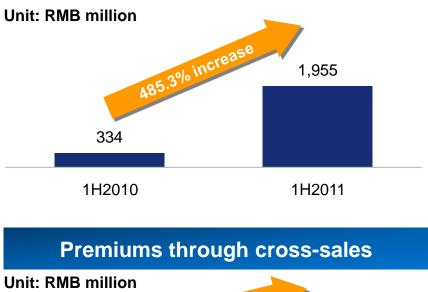
Investment

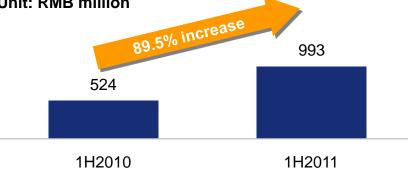


P&C insurance business (1/2)



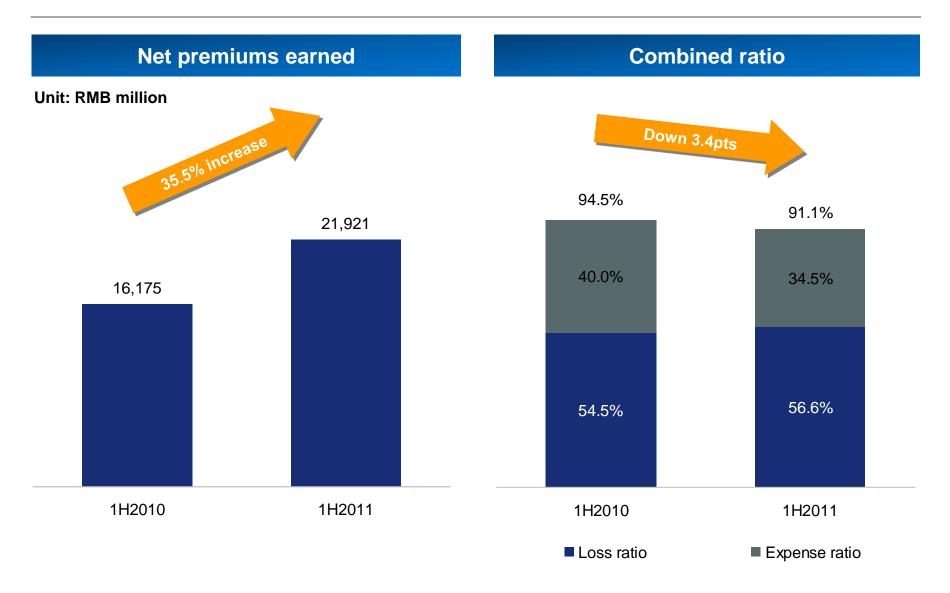
Premiums through telemarketing







P&C insurance business (2/2)





Results highlights

Business overview

Life insurance

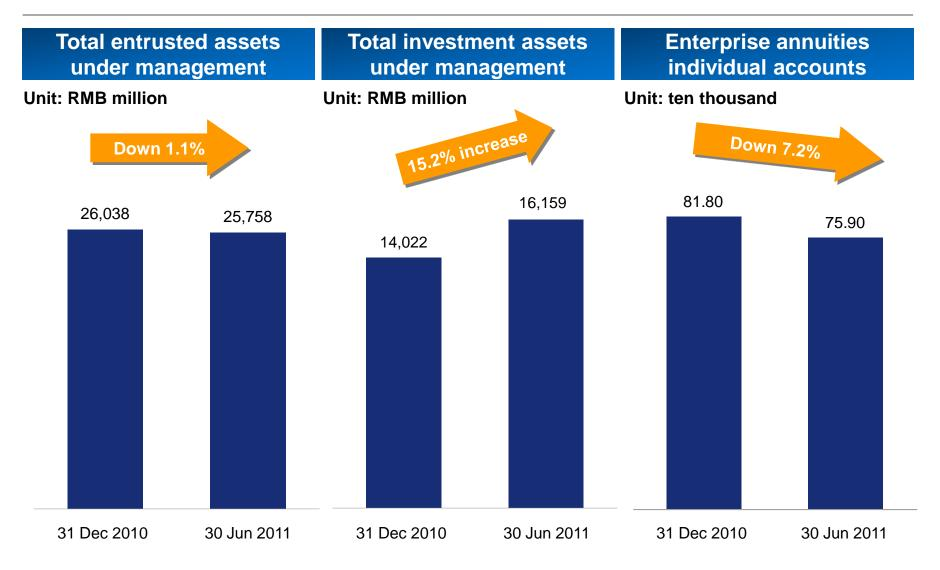
P&C insurance

Pension insurance

Investment



Changjiang Pension





Results highlights

Business overview

Life insurance

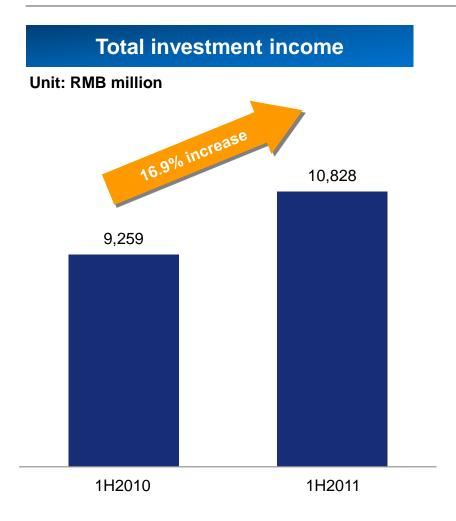
P&C insurance

Pension insurance

>Investment

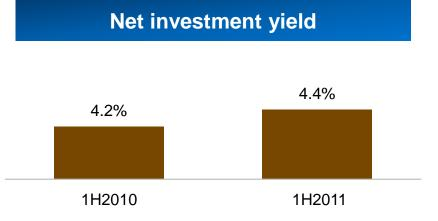


Investment (1/2)



Total investment yield







Investment (2/2)

	30 Jun 2011	31 Dec 2010	Change
Fixed-income ¹	77.6%	79.0%	1.4pts
Equity ²	12.9%	11.8%	1.1pts
Infrastructure	4.7%	4.6%	0.1pts
Investment properties	1.4%	0.6%	0.8pts
Cash and cash equivalents	3.4%	4.0%	0.6pts

Note:

1 Includes debt securities, term deposits, restricted statutory deposits and policy loans

2 Includes investment funds, equity securities and unlisted equity securities



Results highlights

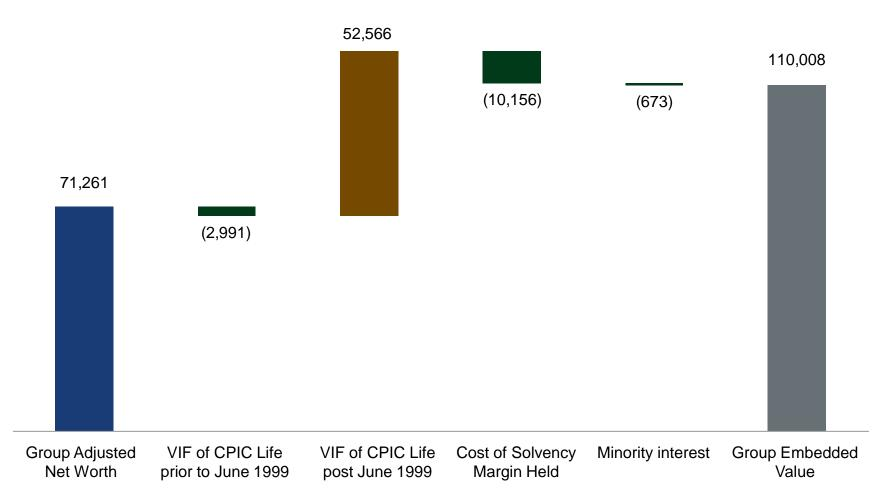
Business overview

Life insurance P&C insurance Pension insurance Investment



Composition analysis of group embedded value

Unit: RMB million





Thank you!



中国太平洋保险(集团)股份有限公司 China Pacific Insurance (Group) Co.,Ltd.